

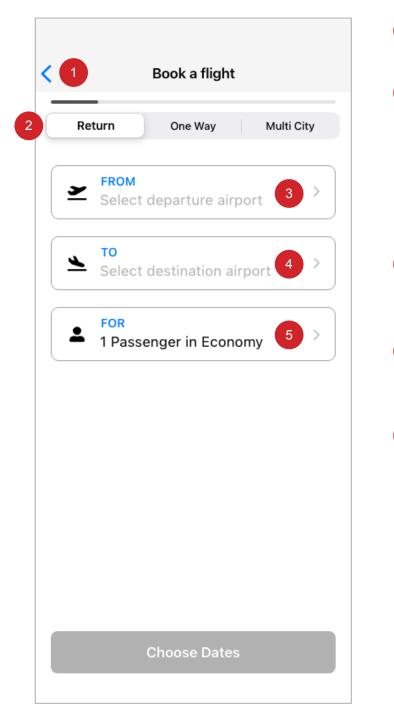
Wireframes for mobile

by Harvey Dennis



On selection user taken to 2.0 Book a flight

2.1 Book a flight - default

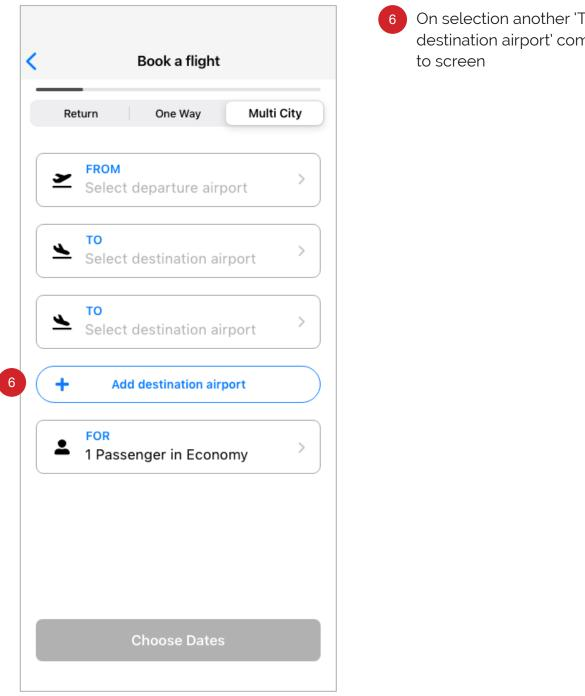


- On selection user taken to 1.0 Landing page.
- Segmented controller in default state. • On selection: 'One Way', head title on 5.0 Book a flight will read 'Select Destination Airport'.

 On selection: 'Multi City' animates to 2.2 Book a flight - Multi City, see screen below.

- On selection user taken to 3.0 Book a 3 flight. On airport selection remove hint text.
- On selection user taken to 5.0 Book a flight. On airport selection remove hint text.
- On selection user taken to 7.0 Book a 5 flight. Default displayed.

2.2 Book a flight - Multi Citv



On selection another 'TO - Select destination airport' component added

Q Search airports	
A	
Aarhus Denmark	AAR
Aberdeen United Kingdom	ABZ e
Agadir Morocco	AGA
Alicante Spain	ALC
Amsterdam Nertherlands	AMS
Athens Greece	ATH
В	
Barcelona Spain	BCN
Basel Switzerland	BSL
Bergerac	EGC

- 1 On selection animates and user taken to 3.12 Book a flight - airport selection • On type remove hint text
 - Mobile and tablet devices: Use standard keyboard type
 - A-Z list animates to screen 3.1 Book a flight UI.
 - Field shortened
 - Cancel link added
- 2 On selection user taken to 2.0 Book a flight.
- 3 On selection of characters A-Z, list animates to selected alphabetic list of airports.
- 4 Scrollable element, On scroll, scroll bar will display.

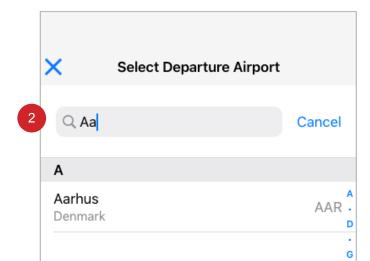
3.11 Book a flight - airport selection

× :	Select Depart	ure Airpor	
Q Searc	n airports		1 Cancel
Α			
Aarhus Denmark			AAR ·
Aberdeen United King	dom		ABZ ^G
2 Agadir Morocco			AGA M
Alicante Spain			ALC R
Amsterdar Nertherland			U AMS • Y
Q W E	RT	YU	I O P
AS	DFG	ΗJ	κL
◆ Z	xcv	BN	M
123	spac	e	Go
			Ŷ

On selection user taken to 3.0 Book a flight.

Scrollable element, On scroll, scroll bar will display.

3.12 Book a flight - airport selection



2

On selection and as keyboard used, the field displays suggestions inline with the input.

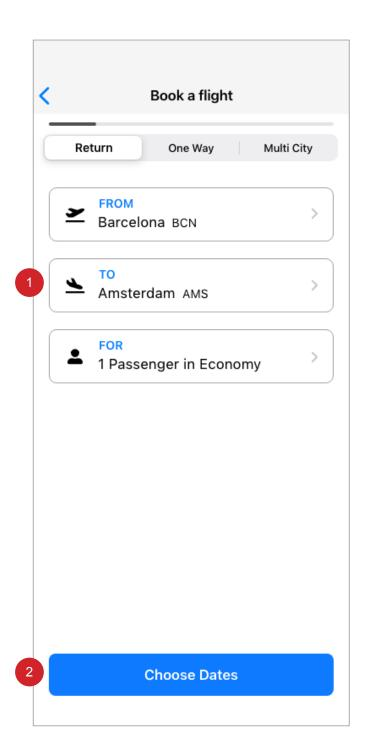
								ر
								м
								•
								· R
								U
								Y
								•
QV	VE	E	٦ ٢	ſĽ	٢l	J	I C) P
Α	S	D	F	G	Н	J	κ	L
	z	X	С	V	В	Ν	М	\bigotimes
123	3		5	space	9		0	Go
<u>.</u>								Ŷ

Return	One Way	Multi City
Barcelor	na BCN	>
Select d	estination airpo	rt)
 FOR 1 Passer 	nger in Economy	, >

On selection of a departure airport the
chosen airport displays.

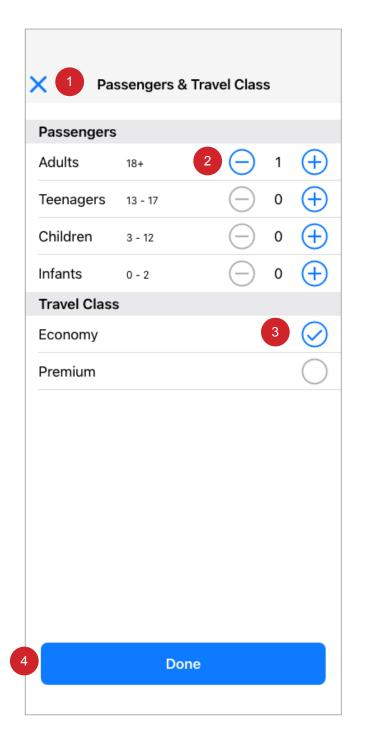
X Select Return Airport	
Q Search airports	
Α	
Aarhus Denmark	AAR
Aberdeen United Kingdom	A ABZ B c
Agadir Morocco	AGA E F
Alicante Spain	ALC H
Amsterdam Nertherlands	AMS L
Athens Greece	ATH O P
В	Q
Barcelona Spain	BCN T
Basel Switzerland	v BSL w x
Bergerac France	EGC Z
Bodrum	BJV

×	Select R	eturn Ai	irport				
Q Searc	h airports			Canc	el		
А							
Aarhus Denmark				AA	A R · D		
Aberdeen United King	dom			AE			
Agadir Morocco				AG	, ЭА . м		
Alicante Spain				AL			
	Amsterdam Nertherlands				AMS .		
Q W E	E R 1	ГҮ	UI	0	P		
A S	DF	GH	IJ	κL			
▲ Z	xc	VE	B N	Μ	\times		
123	5	space		Go			
				Q	,		



- 1 On selection of a return airport the result displays
- 2 CTA now activated as page criteria has been meet.

• Criteria, selection of departure airport, selection of returning airport (in this scenario).



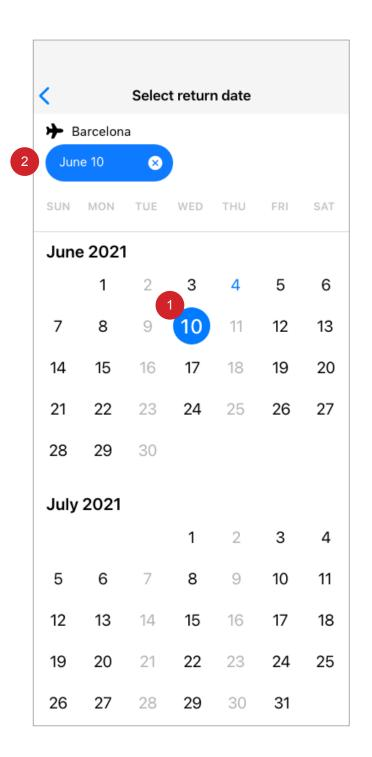
- On selection user taken to 2.1, 4.0 or 6.0 Book a flight, depending where the use is in the journey flow.
- ² On selection the number stepper will increase '+' or decrease '-' the number value accordingly.
 - 1 adult passenger added as default.
 - '0' will display the disabled '-' UI.
 - Maximum number to be displayed via enabled '+' is 30.

• Pressing the minus button decreases by one the value number displayed until the minimum is reached., conversely the opposite behaviour is applied if the user selects the plus '+' button.

- ³ On selection the radio button will display enabled or disabled depending which travel class is selected.
- On selection user taken to 6.0 Book a flight.

< 1	9	Select	departı	ure date	e	
≯ в	arcelon	а				
SUN	MON	TUE	WED	THU	FRI	SAT
June	e 2021	l				
	1	3 2	3	4 4	5	6
7	8	9	10	11	12	13
14	15	16	17	18	19	20
21	22	23	24	25	26	27
28	29	30				
5 July	2021					
			1	2	3	4
5	6	7	8	9	10	11
12	13	14	15	16	17	18
19	20	21	22	23	24	25
26	27	28	29	30	31	
Aug	ust 20	21				

- 1 On selection user taken to 6.0 Book a flight.
- 2 Numbers display a months days.
 Numbers can be disabled, enabled and active.
 - Enabled are available flight dates.
- ³ Disabled are unavailable flight dates.
- 4 Active dates display the current day.• On selection the user taken to 10.0 calendar.
- 5 Scrollable element, On scroll, scroll bar will display.

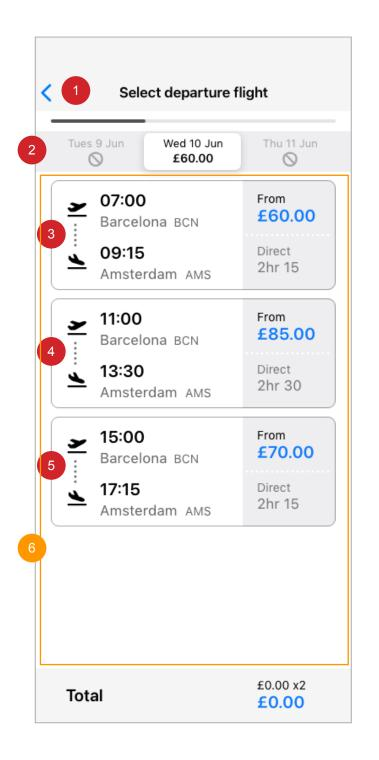


- 1 On selection of departure day date, UI animates and updates.
 - Solid circle appears around number.
- 2 Lozenge containing selected departure date, delete link contained within.
 On delete selection animates and

takes user to 6.0 Book a flight.

<		Selec	t returr	n date		
≯ в	arcelona	a	+	Amste	rdam	
Jun	ie 10	8		lune 19	2	3
SUN	MON	TUE	WED	THU	FRI	SAT
June	e 2021					
	1	2	3	4	5	6
7	8	9	10	11	12	13
14	15	16	17	18	19	20
21	22	23	24	25	26	27
28	29	30				
July	2021					
			1	2	3	4
5	6	7	8	9	10	11
12	13	14	15	16	17	18
3		Fi	nd fligh	its		
26	27	28	29	30	31	

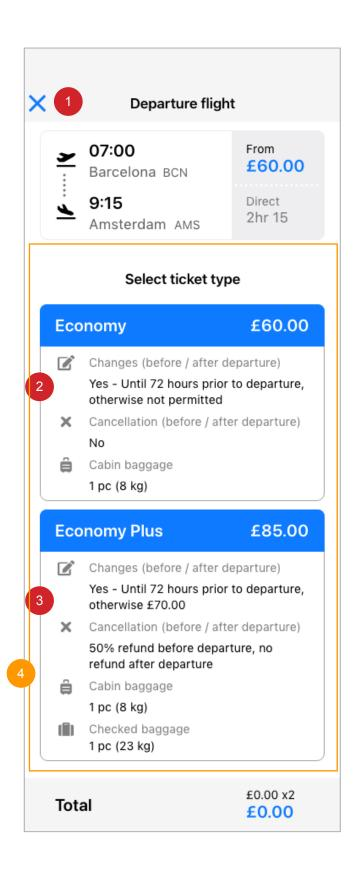
- 1 On selection of return day date, UI animates and updates.
 - Solid circle appears around number.Interconnecting lozenge between departure and return dates.
- 2 Lozenge containing selected return date, delete link contained within.
 On delate selection animates and takes user to 10.0 Calendar.
- 3 CTA animates to view. On selection user taken to 12.0 Outbound flight selection.



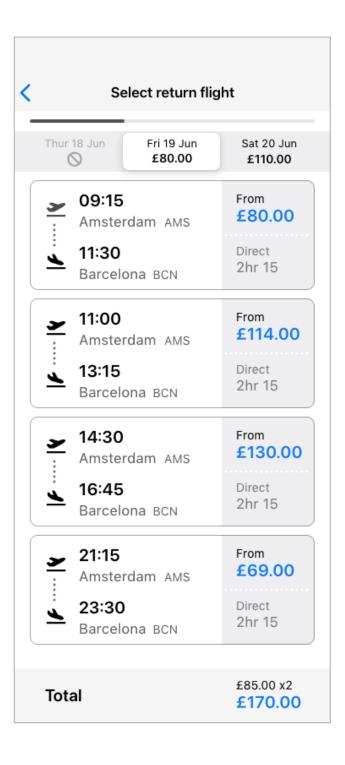
- On selection user taken to 11.0 Book a flight.
- Segmented controller in default state with centre section active displaying flights for that date.
 - On selection of the left section if enabled (shown disabled) will display flights for that date.

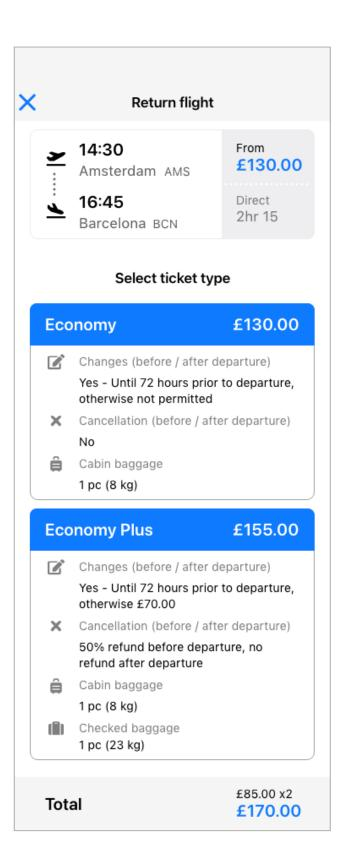
• On selection of the right section if enabled (shown disabled) will display flights for that date.

- 3 On selection user taken to 12.5 Outbound flight selection.
- 4 On selection user taken to 12.5 Outbound flight selection. Content would reflect selected times and costs.
- ⁵ On selection user taken to 12.5 Outbound flight selection. Content would reflect selected times and costs.
 - Scrollable element, On scroll, scroll bar will display.



- 1 On selection user taken to 12.0 Outbound flight selection.
- 2 On selection user taken to 14.0 flight summary. Content would reflect selected times and costs.
- 3 On selection user taken to 14.0 flight summary.
- 4 Scrollable element, On scroll, scroll bar will display.





< 1	Flights summa	ry
Weo	dnesday 10 June 2021	
<u>×</u>	07:00 Barcelona BCN	£85.00 x2 £170.00
<u>×</u>	09:15 Amsterdam AMS	Direct 2hr 15
	x2 Passenger Economy Plus	🗹 Edit
Frid	ay 19 June 2021	
<u>×</u>	14:30 Amsterdam AMS	£155 x2 £310.00
<u>×</u>	16:45 Barcelona _{BCN}	Direct 2hr 15
	x2 Passenger Economy Plus	🗹 Edit
Tot	al	£480.00
	Continue	

- 1 On selection user taken to 11.0 calendar.
- 2 On selection user taken to 12.5 Outbound flight selection.
- 3 On selection user taken to 13.5 Outbound flight selection.
- 4 On selection user taken to 15.0 Passenger details.

<	1 Passenger details
2	assenger 1 (adult) tle MR MRS MISS MS rst Name
C	econd Name ontact Details nail Address
	ountry Code Mobile Number +44 ~
Pa	assenger 2 (adult) ~ Continue

- 1 On selection user taken to 14.0 Flight summary.
- 2 On selection user taken to 16.0 Passenger details.
- 3 On selection the UI accordion will animate to reference 26.0 Passenger details 3
- 4 Scrollable element, On scroll, scroll bar will display.

Passenger details
Passenger 1 (adult) Title MR MRS MISS MS First Name
Second Name
Contact Details Email Address
Country Code Mobile Number +44 ~
Passenger 2 (adult) ~ Continue



On selection have cursor in selected state.

• Mobile and tablet devices: Use standard keyboard type.

• No special characters or numbers are accepted in the field.

• Validation occurs when CTA 'Continue' is pressed if 1 passenger. For 2 or more passengers, validation occurs on selection of 'Passenger 2', when input is empty. Error message: Please enter your first name.

< Passenger details
Passenger 1 (adult)
Title MR MRS MISS MS
First Name
Harvey
Second Name
Contact Details Email Address
Country Code Mobile Number
+44 ~
Passenger 2 (adult) ~
Continue

- - On selection have cursor in selected state.

• Mobile and tablet devices: Use standard keyboard type.

- No special characters or numbers are accepted in the field.
- Validation occurs when CTA 'Continue' is pressed if 1 passenger. For 2 or more passengers, validation occurs on selection of 'Passenger 2', when input is empty. Error message: Please enter your second name.

Passenger details	
Passenger 1 (adult)	^
MR MRS MISS MS	
First Name	
Harvey	
Second Name	
Dennis	
Contact Details Email Address	
contact@gmail.com	
Country Code Mobile Number	
+44 ~	
Passenger 2 (adult)	\sim
Continue	

- 1 On
 - On selection have cursor in selected state.
 - Mobile and tablet devices: Use email specific keyboard type.
 - No special characters or numbers are accepted in the field.
 - Validation occurs when CTA 'Continue' is pressed if 1 passenger. For 2 or more passengers, validation occurs on selection of 'Passenger 2', when input is empty. Error message: Please enter your email address. If "@' is missing from address. Error message: Please enter a valid email address.

Passenger 1 (adult) Title MR MRS MISS MS First Name Harvey Second Name Dennis Contact Details Email Address
Title MR MRS MISS MS First Name Harvey Second Name Dennis Contact Details
MR MRS MISS MS First Name Harvey Second Name Dennis Contact Details
First Name Harvey Second Name Dennis Contact Details
Harvey Second Name Dennis Contact Details
Second Name Dennis Contact Details
Dennis Contact Details
Contact Details
Email Address
contact@gmail.com
contact@gmail.com
Country Code Mobile Number
+44 v 07912345678 2
Passenger 2 (adult)
Continue

- 1 On selection on mobile and tablet devices: Use standard picker type.
- On selection on mobile and tablet devices: Use numeric keyboard type.
 Validation occurs when CTA 'Continue' is pressed if 1 passenger. For 2 or more passengers, validation occurs on selection of 'Passenger 2', when input is empty. Error message: Please enter your mobile number. When incorrect number of numbers are entered. Error message: Please enter your mobile number. The number should contain 11 characters.
- 3 On selection user taken to 26.1 Passenger details.

Decompos detaile
Passenger details
Passenger 1 (adult)
Title
MR MRS MISS MS
First Name
Harvey
Second Name
Dennis
Contact Details Email Address contact@gmail.com
Country Code Mobile Number
+44 ~ 07912345678
Passenger 2 (adult)
MR MRS MISS MS
First Name
Second Name
Continue

- 1
 - On selection have cursor in selected state.
 - Mobile and tablet devices: Use email specific keyboard type.
 - No special characters or numbers are accepted in the field.
 - Validation occurs when CTA 'Continue' is activated and pressed. Error message: Please enter passengers first name.

Passenger details Passenger 1 (adult) Title MR MRS MISS MS
Title
Title
MR MRS MISS MS
First Name
Harvey
Second Name
Dennis
Contact Details Email Address contact@gmail.com
Country Code Mobile Number
+44 \(07912345678
Passenger 2 (adult)
MR MRS MISS MS
First Name
Jemma
Second Name
Dennis
Continue

1	 On selection have cursor in selected state. Mobile and tablet devices: Use email specific keyboard type. No special characters or numbers are accepted in the field. Validation occurs when CTA 'Continue' is activated and pressed. Error message: Please enter passengers second name.
2	On selection user taken to 27.0 Seats.

<	Se	elect d	epartu	ire sea	its	
<u>~</u>	Barcel	ona	••••	Ams	terdam	4
A	В	С		D	Е	F
3 🛇	\bigcirc		1			
2			2			
\bigcirc	\odot		3			
			4			
	\odot	\odot	5	\bigcirc	\odot	
			6			
4			7			
			8			
	\odot	\odot	9			
	\otimes	\otimes	10			
Passenger 1 - Harvey Select seat						

- 1 On selection and drag user taken to 27.1 Seats
 - \cdot Seat plan scrolls in conjunction
- 2 On selection user taken to 27.11 Seats
 Modal overlay with 70% #000000 background.
 - Notification box on backgroind.
 - Seat selection UI updated.
 - Seat selection shown on aeroplane seating plan.
- 3 Not available seat.
- Scrollable element, On scroll, scroll bar will display.
- 5 On selection user taken to screen to available in this flow.

Select departure seats							
7	Barcelo	Barcelona		Amsterdam		4	
А	B	6				F	
	В	С	20	D	E	ľ	
\bigcirc	\odot		27				
\bigcirc	\bigcirc		28		\odot	\bigcirc	
			29				
			30				
			31				
			32				
			33				
			34				
			35				
	Passenger 1 - Harvey Select seat Skip >						

1 On selection and drag user taken to 27.0 Seats

Select departure seats								
الا الا	Barcelona		Amsterdam 🖄					
А	в С		D E F					
\odot	\odot	1						
0	2 for Cancel	r Harve	1 Yes select					
	Cancel	5	Yes select					
		6						
		7						
		8	×					
	$\bigcirc \bigcirc$	9						
	$\bigcirc \bigcirc$	10						
	senger 1 - Harve lect seat	зy	Skip >					

1 On selection user taken to 27.2 Seats

2

On selection user taken to 27.0 Seats

Select departure seats								
7	Barcelona •		Barcelona ··· Amsterdam		4			
А	В	С		D	Е	F		
\bigcirc	\odot		1					
			2					
\bigcirc	\odot		3					
			4					
	\bigcirc	\odot	5	\odot	\bigcirc			
			6					
			7					
			8	×	1			
	\odot	\odot	9					
	\odot	\otimes	10					
	senger 2 elect se		ma					

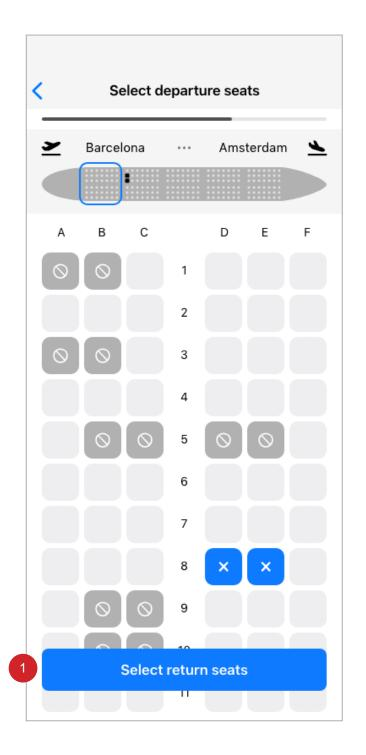


1 On selection user taken to 27.0 Seats

Select departure seats								
×	Barcelona		Ams	terdam	4			
А	вс		D	E	F			
\otimes		1						
0	Do you wish			eat	F			
	Cancel	5	Yes se	elect	5			
		6						
		7						
		8	×	×				
	$\bigcirc \bigcirc$	9						
	$\ \ \bigcirc \ \ \bigcirc \ \ $	10						
	senger 2 - Jemr lect seat	na						

1 On selection user taken to 27.4 Seats

On selection user taken to 27.2 Seats



On selection and criteria of 'Return', 'Multi City' flights are selected, user taken to 28.0 Seats.

Select return seats									
7	Amsterdam			Bar	celona	7			
А	В	с		D	Е	F			
\bigcirc	\odot		1						
			2		\odot				
	\odot		3						
			4						
	\odot		5						
			6						
			7						
			8						
			9						
	\odot	\otimes	10						
		Passenger 1 - Harvey Select seat Skip >							

Select return seats						
×	Amsterdam		••••	Barcelona		-
А	В	с		D	E	F
\bigcirc	\odot		1			
			2			
	\odot		3			
			4			
	\odot		5			
			6			
			7	×	×	
			8			
			9			
1 Continue						

1 On selection user taken to screen not available in this flow.